

### Staff Report

**Report To:** Council

Meeting Date: December 12, 2022

Prepared By: Megan Shannon, Clerk

**Subject:** Administration Report - SR-148-22 - 2022 Municipal and

School Board Elections Statistics

#### Recommendation

None. Administration Report - SR-148-22 - 2022 Municipal and School Board Elections Statistics is provided for information.

### **Background**

The purpose of this report is to present an election statistics document to provide insight into the election and the voting methods used.

### **Analysis**

Attached hereto as Appendix "A" is the elections statistics document.

Staff have compiled information from Intelivote Systems Inc. to form an election statistics document to provide insight into the election and the voting methods used. The document includes the following statistics:

- Election Statistics: General statistics for the election;
- Participation Statistics: A breakdown of participation percentages for each race;
- · Voting Time Breakdown: A breakdown of voting activity by date and time;
- Internet Voting Sessions: A breakdown of what devices electors used to vote via internet. A "session" is when an elector successfully inputs their PIN in the system. The elector doesn't have to successfully vote in order to create a session. For example, one elector could create 2 voting sessions. Thus, the number of internet sessions will be higher than the amount of internet votes.; and

• Age: A breakdown of electors by age and voting method.

The information provided by Intelivote Systems Inc. does not reflect the following information from revisions made to the Voter's List:

• The number of eligible electors in the system was 10,221 and the participation rate was 30.3% at 8:00 pm on Monday, October 24th. The number of eligible electors in the system decreased to 10,177 and the participation rate increased due to the 44 returned Voter Information Letters received prior to receiving the elections statistics document.

The information provided by Intelivote Systems Inc. does not reflect the following information from the tabulators:

- The number of electors who casted at least one ballot was 3,099 and the number
  of voters who voted by paper was 652. These numbers were altered due to clerical
  errors made in the system when voters voted by paper. The elections results
  report from the tabulators reflected the number of voters who voted by paper.;
  and
- The number of spoiled ballots by paper for each Councillor Ward race was:
  - Councillor Ward 1: 10
  - Councillor Ward 2: 11
  - Councillor Ward 3: 8

#### **Alternatives**

None.

### **Financial Implications**

None.

### **Policy Alignment**

The elections statistics document supports Pillar #1: Delivering Effective and Accountable Governance of the Strategic Plan.

#### Conclusion

The 2022 Municipal and School Board Elections Statistics from Intelivote Systems Inc. will be posted on the Township website.

Approved by: Status: Stephen Donachey, CAO Approved - 07 Dec 2022

# Administration Report - SR-148-22 - 2022 Municipal and School Board Elections Statistics

### Attachments:

<u>Appendix A - Intelivote Systems Inc. 2022 Municipal and School Board Elections Statistics</u>



# TOWNSHIP OF LEEDS AND THE THOUSAND ISLANDS 2022 MUNICIPAL ELECTION

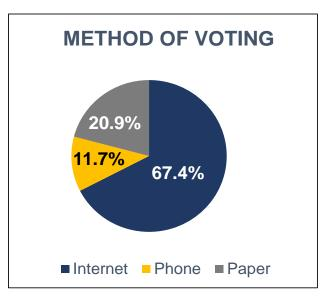
**ELECTION STATISTICS** 

Prepared by: Intelivote Systems Inc.
Date: November 9, 2022



# intelivote systems inc 2022 Leeds and the Thousand Islands Municipal and School Board Elections Election Statistics

	Information Base	Number	%		
1	Number of eligible electors in system.	10,177			
2	Number of electors who cast at least one ballot.	3,093			
3	Participation rate.	30.4%			
4	Voters who used the internet to vote.	2,085	67.4%		
5	Voters who used the phone to vote.	362	11.7%		
6	Voters who used the paper to vote.	646	20.9%		
7	Internet votes cast at a kiosk computer	5	0.2%		
8	Average amount of time a voter spent voting using the Internet.  1 min 14 sec				
9	Average amount of time a voter spent voting using the telephone.	1 min	55 sec		
	Residency Status	Number	%		
10	Total eligible electors with "Resident" status.	7,436	73.1%		
11	Voters casting ballots with "Resident" status.	2,550	82.4%		
	Total eligible electors with "Non-Resident" status.	2,741 26.9%			
		2,141	20.9%		
13	Voters casting ballots with "Non-Resident" status.	543	17.6%		
13					
	Voters casting ballots with "Non-Resident" status.	543	17.6%		
	Voters casting ballots with "Non-Resident" status.  Occupancy Status  Total eligible electors with "Owner" status.	543 Number	17.6% %		
14 15	Voters casting ballots with "Non-Resident" status.  Occupancy Status  Total eligible electors with "Owner" status.	543 Number 7,642	17.6% % 75.1%		
14 15	Voters casting ballots with "Non-Resident" status.  Occupancy Status  Total eligible electors with "Owner" status.  Voters casting ballots with "Owner" status.	543 Number 7,642 2,505	17.6% % 75.1% 81.0%		
14 15 16 17	Voters casting ballots with "Non-Resident" status.  Occupancy Status  Total eligible electors with "Owner" status.  Voters casting ballots with "Owner" status.  Total eligible electors with "Spouse" status.	543 Number 7,642 2,505 397	17.6% % 75.1% 81.0% 3.9%		
14 15 16 17	Voters casting ballots with "Non-Resident" status.  Occupancy Status  Total eligible electors with "Owner" status.  Voters casting ballots with "Owner" status.  Total eligible electors with "Spouse" status.  Voters casting ballots with "Spouse" status.  Total eligible electors with "Tenant" status.	543 Number 7,642 2,505 397 153	17.6% % 75.1% 81.0% 3.9% 4.9%		
14 15 16 17 18 19	Voters casting ballots with "Non-Resident" status.  Occupancy Status  Total eligible electors with "Owner" status.  Voters casting ballots with "Owner" status.  Total eligible electors with "Spouse" status.  Voters casting ballots with "Spouse" status.  Total eligible electors with "Tenant" status.	543 Number 7,642 2,505 397 153 937	17.6% % 75.1% 81.0% 3.9% 4.9% 9.2%		



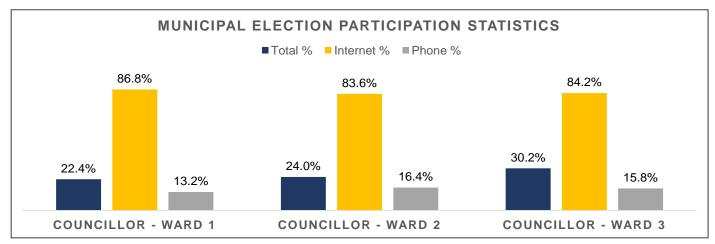


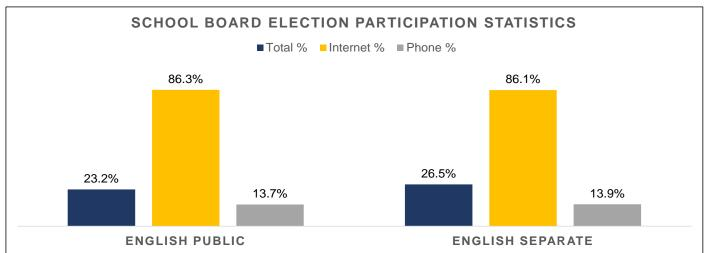
# 2022 Leeds and the Thousand Islands Municipal and School Board Elections Participation Statistics

		Total Eligible Electors	Participated Eligible Electors	Total %	Internet Votes	Internet %	Phone Votes	Phone %	Paper Votes	Paper %		
	1 Election Overall	10,177	3,093	30.4%	2,085	67.4%	362	11.7%	646	20.9%		
	Ballot eVote Info Only								Spoiled Ballots	Spoil %	Declined Ballots	Declined %
⋖	2 Mayor - Acclaimed	10,177										
MUNICIPA	4 Councillor - Ward 1	5142	1151	22.4%	999	86.8%	152	13.2%	5	0.4%	19	1.7%
	5 Councillor - Ward 2	3652	878	24.0%	734	83.6%	144	16.4%	7	0.8%	7	0.8%
Σ	6 Councillor - Ward 3	1383	418	30.2%	352	84.2%	66	15.8%	0	0.0%	4	1.0%
	7 English Public	8941	2078	23.2%	1793	86.3%	285	13.7%	50	2.4%	278	13.4%
꽃	8 English Separate	843	223	26.5%	192	86.1%	31	13.9%	5	2.2%	35	15.7%
L BOARD	9 French Public - Acclaimed	60										
Тооноз	French Separate - Acclaimed	49										
0) 1	1 No School Support	284										



## 2022 Leeds and the Thousand Islands Municipal and School Board Elections Participation Statistics





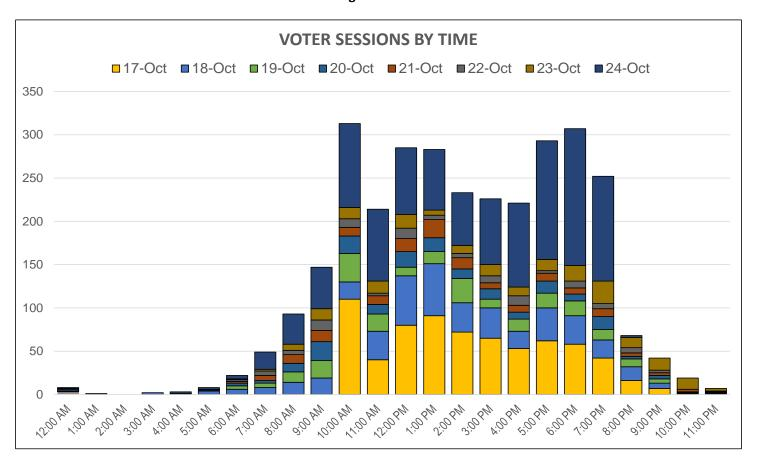


# 2022 Leeds and the Thousand Islands Municipal School Board Elections Voting Time Breakdown

Date & Time	17-0ct	18-Oct	19-Oct	20-Oct	21-0ct	22-Oct	23-Oct	24-Oct	Grand Total	%/Hr.
12:00 AM		1		2	1			1	5	0.2%
1:00 AM					1				1	0.0%
2:00 AM									0	0.0%
3:00 AM		2							2	0.1%
4:00 AM							1	2	3	0.1%
5:00 AM		4	1	1				2	8	0.3%
6:00 AM		6	4	3	2	2	1	4	22	0.7%
7:00 AM		8	5	3	6	5	2	20	49	1.6%
8:00 AM		14	12	10	10	5	7	35	93	3.0%
9:00 AM		19	20	22	13	12	13	48	147	4.8%
10:00 AM	110	20	33	20	10	10	13	97	313	10.1%
11:00 AM	40	33	20	11	10	3	14	83	214	6.9%
12:00 PM	80	57	10	18	15	12	16	77	285	9.2%
1:00 PM	91	60	14	16	21	5	6	70	283	9.1%
2:00 PM	72	34	28	11	13	5	9	61	233	7.5%
3:00 PM	65	35	10	12	7	8	13	76	226	7.3%
4:00 PM	53	20	14	8	8	11	10	97	221	7.1%
5:00 PM	62	38	17	14	9	3	13	137	293	9.5%
6:00 PM	58	33	17	8	7	8	18	158	307	9.9%
7:00 PM	42	21	12	15	9	6	26	121	252	8.1%
8:00 PM	16	16	9	3	4	6	12	2	68	2.2%
9:00 PM	7	6	5	4	3	3	14		42	1.4%
10:00 PM	1	1	1		3		13		19	0.6%
11:00 PM			1	1	1	1	3		7	0.2%
Grand Total	697	428	233	182	153	105	204	1,091	3,093	
%/Day	22.5%	13.8%	7.5%	5.9%	4.9%	3.4%	6.6%	35.3%		

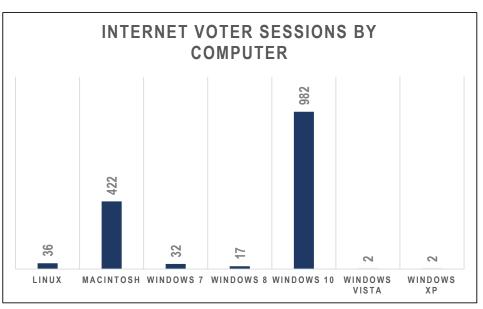


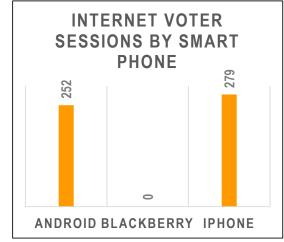
## 2022 Leeds and the Thousand Islands Municipal School Board Elections Voting Time Breakdown

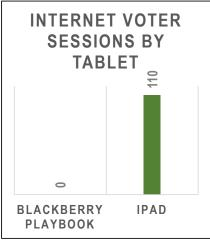




Device	Operating System	Voter Sessions	%	
	Linux	36		
	Macintosh	422		
	Windows 7	32		
Computer	Windows 8	17	70.0%	
	Windows 10	982		
	Windows Vista	ndows Vista 2		
	Windows XP			
	Android	252		
Smart Phone	Blackberry	0		
	iPhone	279	30.0%	
Tablet	Blackberry Playbook	0	30.0%	
Tablet	iPad	110		
Other	iPod	0		
	Total			









### intelivote systems inc 2022 Leeds and the Thousand Islands Municipal and School Board Elections Age Statistics

Age Breakdown of Who Voted									
Age	ELIG.	VOTED	INTERNET	PHONE	PAPER	% Part.			
18-19	81	14	10	1	3	17.3%			
20s	642	93	78	2	13	14.5%			
30s	1,122	162	140	9	13	14.4%			
40s	1,252	301	244	18	39	24.0%			
50s	1,995	569	457	42	70	28.5%			
60s	2,401	900	605	112	183	37.5%			
70s	1,647	739	421	104	214	44.9%			
80s	637	273	114	61	98	42.9%			
90s	163	39	16	12	11	23.9%			
99+	13	1	0	1	0	7.7%			
UK*	224	2	0	0	2	0.9%			
Total	10,177	3,093	2,085	362	646	30.4%			
			67.4%	11.7%	20.9%				

